This electronic collection of documents is provided for the convenience of the user and is Not a Certified Document –

The documents contained herein were originally issued and sealed by the individuals whose names and license numbers appear on each page, on the dates appearing with their signature on that page.

This file or an individual page shall not be considered a certified document.

See Sheet 1A For Index of Sheets

/60	
	_
	#
	10
	7
	0
	1
	CI
	••
	L_{λ}
	۱۲ ۱
	7
	CON

STATE OF	NORTH	CAROLINA
		GHWAYS

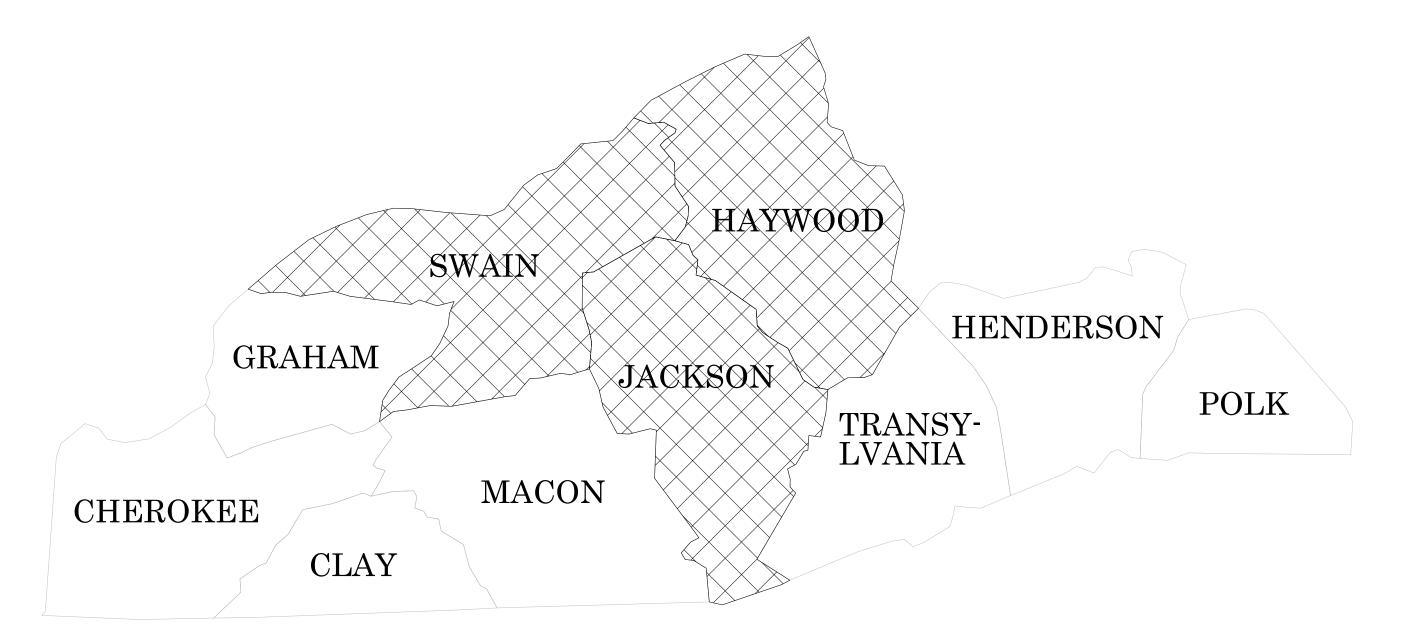
DIVISION 14

LOCATION: VARIOUS LOCATIONS ACROSS

DISTRICT 2 IN DIVISION 14

TYPE OF WORK: ID/IQ ON-CALL CONCRETE INSTALLATION,
REPAIR & MAINTENANCE SERVICES

STATE	STATE PROJECT REFERENCE NO.		SHEET NO.	TOTAL SHEETS	
$\mathbb{N}.\mathbb{C}.$	DN12107154		11	3	
STATE PROJ.	NO.	F. A. PROJ. NO.		DESCRIPT	ION
14.104	411				
14.105	011				
14.108	711				



Prepared in the Office of:

DIVISION OF HIGHWAYS

253 WEBSTER RD., SYLVA NC, 28779

253 WEBSTER RD., SYLVA NC, 28779
2024 STANDARD SPECIFICATIONS

RIGHT OF WAY DATE:
N/A

LETTING DATE:
JANUARY 11, 2024


CHRIS LEE, P.E.

PROJECT ENGINEER

GARRETT B HIGDON, P.E.

PROJECT DESIGN ENGINEER

ROADWAY DESIGN ENGINEER



SIGNATURE:

DN12107154

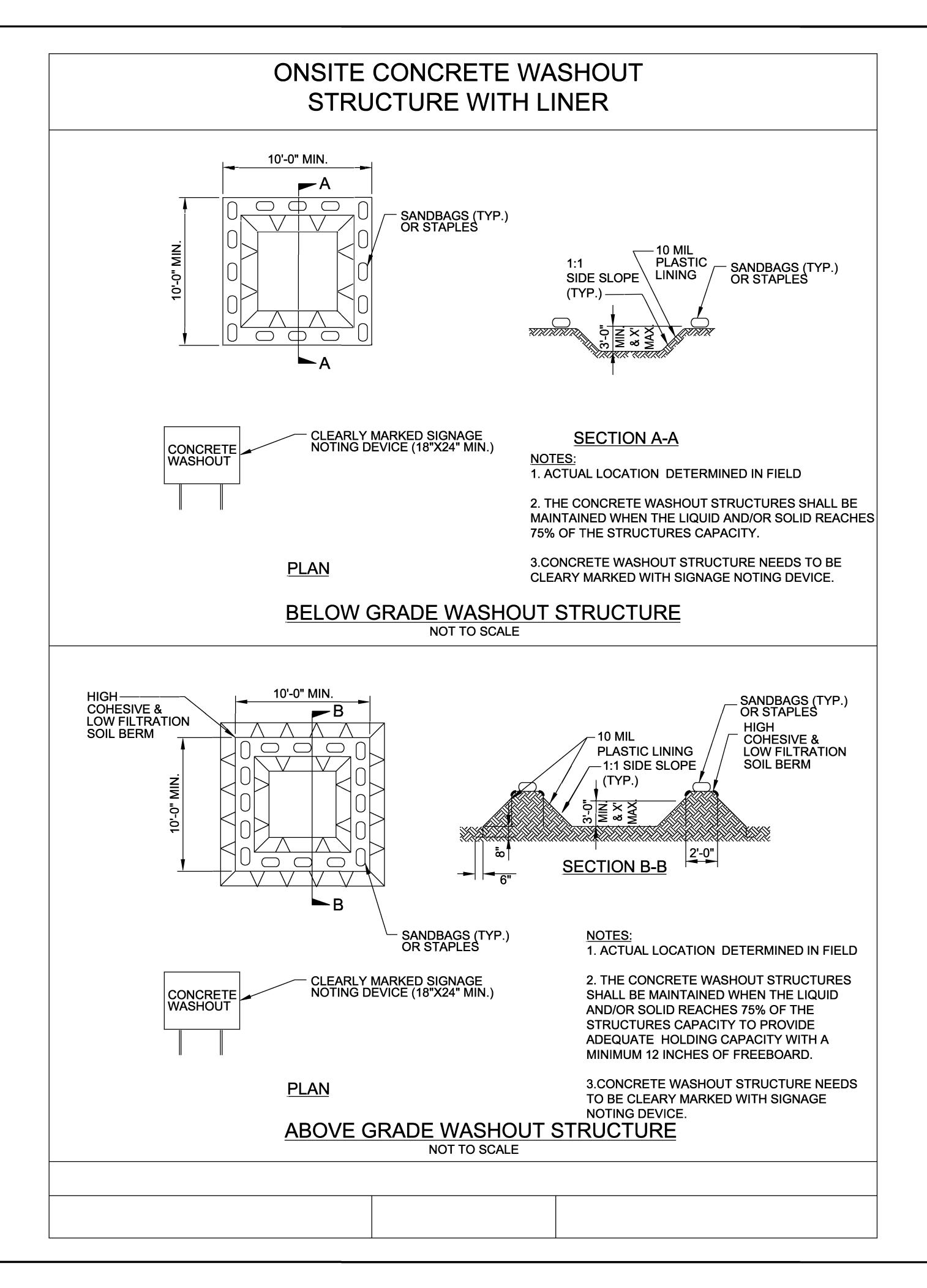
INDEX OF SHEETS

SHEET NUMBER	SHEET
1	TITLE SHEET
1A	INDEX OF SHEETS AND STANDARD DRAWINGS
2B-1	CONCRETE WASHOUT STRUCTURE

2024 ROADWAY ENGLISH STANDARD DRAWINGS

The following Roadway Standards as appear in "Roadway Standard Drawings" Highway Design Branch - N. C. Department of Transportation - Raleigh, N. C., Dated January 16, 2024 are applicable to this project and by reference hereby are considered a part of these plans:

848.01 Conc	TITLE NCIDENTALS rete Curb, Gutter and Curb & Gutter rete Sidewalk way Turnout - Radius Type
	way Turnout - Radius Type way Turnout - Drop Curb Type
	t Turnout
	Ramp - Proposed Curb & Gutter
	Ramp - Existing Curb & Gutter
	rete Paved Ditches
	rete Islands
852.02 Conc	rete Mountable Median - for Use with Rigid or Flexible Pavement
852.10 Media	an Construction - with Curb and Gutter
DIVISION 11 -	WORK ZONE TRAFFIC CONTROL
	RK ZONE WARNING SIGNS
	PORARY LANE CLOSURES
	PORARY ROAD CLOSURES
	IPORARY SHOULDER CLOSURES
	RK ZONE VEHICLE ACCESSES
	RNING SIGNS FOR BLASTING ZONES
	FFIC CONTROL DESIGN TABLES
	FIONARY WORK ZONE SIGNS
	TABLE WORK ZONE SIGNS SHING ARROW BOARDS
1115.01 FLAS 1130.01 DRU	
1135.01 DICC	
	RICADES
	GGING DEVICES
	PORARY CRASH CUSHION
	CK MOUNTED ATTENUATOR
	RTABLE CONCRETE BARRIER
	NNY - DRUMS



PROJECT REFERENCE NO.		SHEET NO.
DN12107154		2B-1
RW SHEET NO.		
ROADWAY DESIGN ENGINEER		HYDRAULICS ENGINEER